

INSTALLATION **INSTRUCTIONS**

Accessory

SOFT CARGO ORGANIZER P/N 08U20-S9V-100

Application

AII 33085 **2007 PILOT**

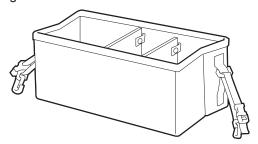
Issue Date **JULY 2006**

Publications No.

Put this information in the glove box with the vehicle owner's manual.

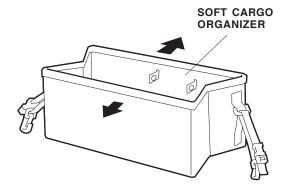
PARTS LIST

Soft cargo organizer

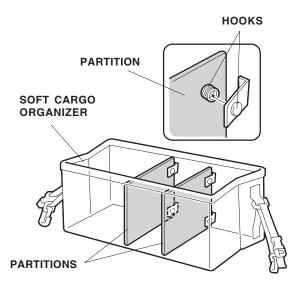


INSTALLATION

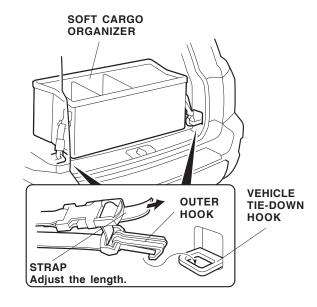
1. Open the soft cargo organizer.



2. Attach the two partitions to the soft cargo organizer by connecting the inner hooks.



Place the organizer in the cargo area of the vehicle, and attach the outer hooks of the organizer to the vehicle tie-down hooks.



Adjust the length of the strap as needed to secure the organizer to the tie-down hooks.

NOTE:

Before storing articles that have sharp edges or corners, wrap them in paper or a blanket so their sharp edges or corners will not contact the soft cargo organizer.